# New home statistics review

NHBC statistics represent a unique source of detailed up-to-date information on new home construction and the house-building industry. The figures relate to new homes registered with NHBC for its ten-year warranty, which covers circa 70 to 80 per cent of all new homes built in the UK and are a lead indicator of house-building activity.

191,801 new homes registered in 2022

### 141,757 new homes registered

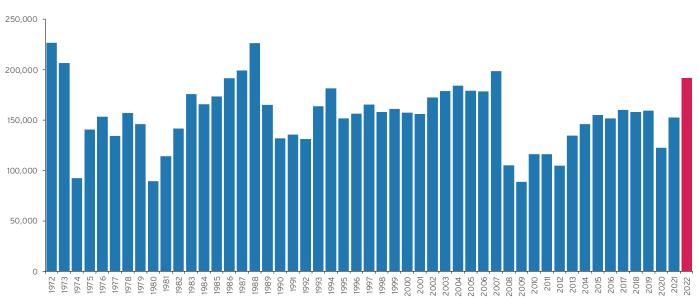
in the Private sector in 2022

### 50,044

new homes registered in the Affordable & Build to Rent sector in 2022 35,041 new homes registered in Q4 2022

INFORMATION

#### New-build registrations - year on year comparison



Source: NHBC (Appendix table 1)

#### Headline results

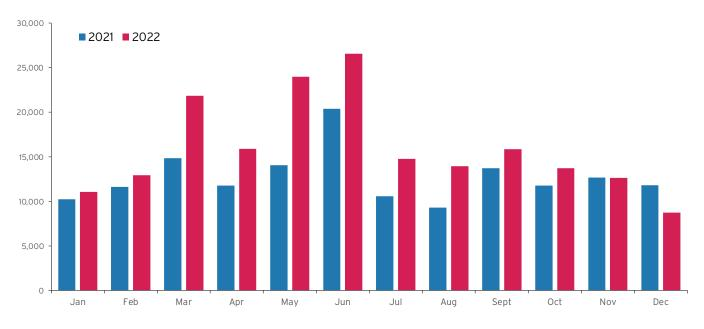
- 191,801 new homes registered in 2022, 26% up on 2021
- 141,757 homes registered in the Private sector in 2022, 25% up on 2021
- 50,044 homes registered in the Affordable & Build to Rent sector in 2022, 29% up on 2021
- 35, 041 new homes registered in Q4 2022, 21% down on Q3 2022
- Growth in 11 out of 12 UK regions in 2022
- 151,120 new homes completed in 2022, up 8% on 2021



If you would like an interview to discuss this in more detail or if you require any further information, please email the Press Office (pressoffice@nhbc.co.uk)

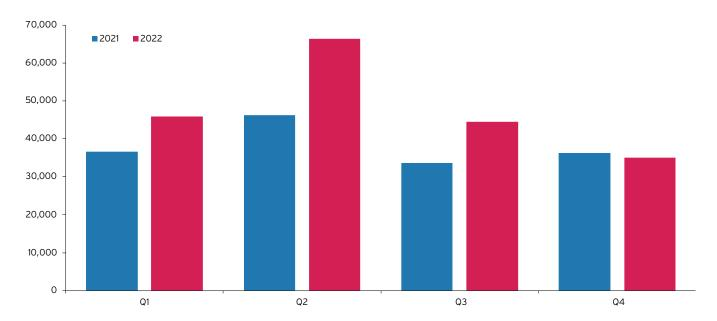
# Analysis of new home registrations

### New-build registrations - 2021 & 2022



Source: NHBC (Appendix table 2)

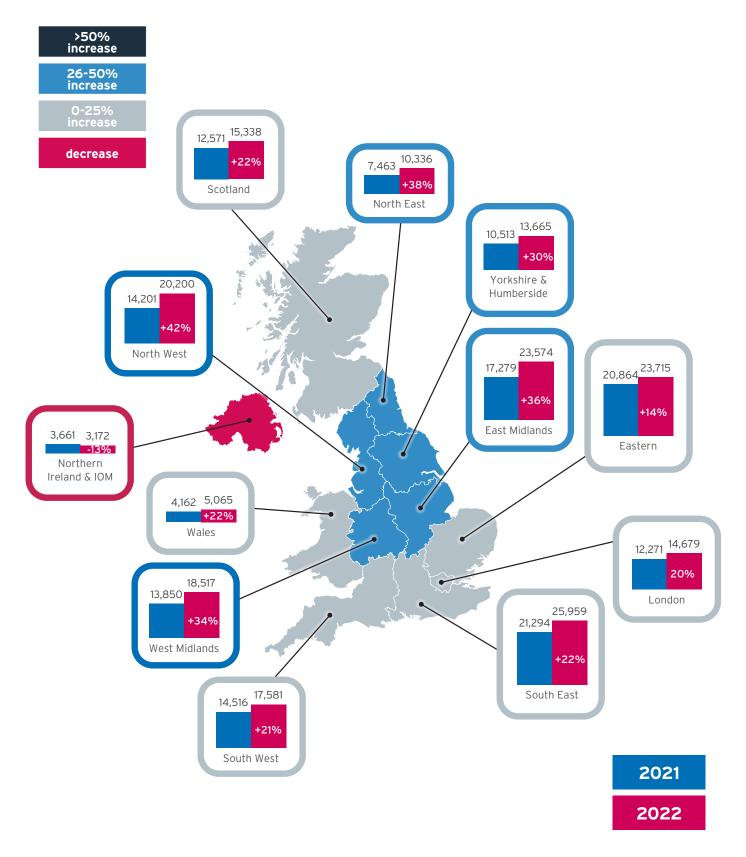
#### New-build registrations - 2022 by quarter



Source: NHBC (Appendix table 2)

# **Regional overview**

### Regional registrations 2022 vs 2021



Source: NHBC (Appendix table 3)

# UK registrations by house type

#### New-build registrations - Private and Affordable & Build to Rent sector



Source: NHBC (Appendix table 2)

# Appendices

#### Table 1 - Total new build registrations

CALENDAR YEAR	TOTAL
1972	226,700
1973	206,600
1974	92,400
1975	140,700
1976	153,500
1977	134,400
1978	156,900
1979	146,000
1980	89,500
1981	114,200
1982	141,600
1983	175,800
1984	165,600
1985	173,300
1986	191,600
1987	199,098
1988	226,284

CALENDAR YEAR	TOTAL
1989	164,960
1990	131,897
1991	135,479
1992	131,256
1993	163,821
1994	181,479
1995	151,778
1996	156,353
1997	165,386
1998	157,960
1999	161,212
2000	157,443
2001	155,912
2002	172,397
2003	178,970
2004	184,013
2005	178,997

CALENDAR YEAR	TOTAL
2006	178,312
2007	198,467
2008	105,132
2009	88,809
2010	116,089
2011	116,200
2012	104,879
2013	134,750
2014	145,913
2015	154,914
2016	151,652
2017	159,990
2018	157,879
2019	159,285
2020	122,608
2021	152,645
2022	191,801

#### Notes

- 1. The figures show new build (and Solo for Self Build prior to October 2015) homes registered for NHBC's ten-year warranty.
- 2. Nationally NHBC provides warranties on approximately 70-80% of new homes built in the UK (including the Isle of Man).
- 3. The figures are sourced from information held on NHBC's Fusion system and cross tab from Tableau as at 31 December 2022.
- 4. Changes can occur between figures published at different times owing to changes in policies and cancellations, however, prior to 1987 the data derives from information contained in NHBC Actuarial Department Statistics booklets and these are not subject to change.

# Appendices

#### Table 2 - New-build registrations - 2022 & 2022

YEAR	PRIV	ATE	AFFOR	DABLE	TOTAL			
	2021	2022	2021	2022	2021	2022		
Jan	7,274	8,088	2,945	2,970	10,219	11,058		
Feb	9,096	9,347	2,512	3,563	11,608	12,910		
Mar	10,359	17,569	4,469	4,277	14,828	21,846		
Q1	26,729	35,004	9,926	10,810	36,655	45,814		
Apr	9,277	11,260	2,483	4,636	11,760	15,896		
May	10,325	19,669	3,724	4,301	14,049	23,970		
Jun	15,482	20,328	4,899	6,210	20,381	26,538		
Q2	35,084	51,257	11,106	15,147	46,190	66,404		
Jul	8,616	10,825	1,948	3,931	10,564	14,756		
Aug	7,095	10,150	2,183	3,776	9,278	13,926		
Sept	10,112	11,318	3,598	4,542	13,710	15,860		
Q3	25,823	32,293	7,729	12,249	33,552	44,542		
Oct	8,306	10,202	3,468	3,500	11,774	13,702		
Nov	9,277	8,156	3,388	4,462	12,665	12,618		
Dec	8,490	4,845	3,319	3,876	11,809	8,721		
Q4	26,073	23,203	10,175	11,838	36,248	35,041		
CY total	113,709	141,757	38,936	50,044	152,645	191,801		

#### Notes

1. The figures show new build (and Solo prior to October 2015) homes registered for NHBC's ten-year warranty.

2. Nationally NHBC provides warranties on approximately 70-80% of new homes built in the UK (including the Isle of Man).

- 3. The figures are sourced from information held on NHBC's Fusion system as at 31 December 2022.
- 4. Changes can occur between figures published at different times owing to changes in policies and cancellations.

### Appendices

#### Table 3 - Regional registrations

	2007	2008	2009	2010	2011	2012	2013	2014	2015	2016	2017	2018	2019	2020	2021	2022
NORTH EAST	8,333	2,664	2,803	4,542	3,245	3,972	5,224	5,328	5,799	6,171	6,593	6,375	5,799	4,287	7,463	10,336
NORTH WEST	17,583	7,815	6,532	8,390	8,162	8,722	11,234	11,602	13,333	15,105	16,804	17,167	15,711	11,443	14,201	20,200
YORKSHIRE & HUMBERSIDE	13,856	6,422	4,791	7,411	5,975	5,975	7,047	8,766	7,608	9,666	9,346	11,133	9,810	8,013	10,513	13,665
WEST MIDLANDS	16,041	7,256	5,757	8,907	8,035	7,915	10,723	12,442	13,472	13,193	14,967	13,374	14,734	11,485	13,850	18,517
EAST MIDLANDS	15,494	7,899	7,182	9,092	7,730	7,864	10,924	11,756	13,166	12,165	14,518	13,045	12,892	11,596	17,279	23,574
EASTERN	22,867	12,853	11,821	13,353	13,510	11,382	14,580	13,660	16,817	15,913	17,297	17,686	19,227	14,410	20,864	23,715
SOUTH WEST	18,139	10,541	10,866	13,154	11,567	11,755	13,714	14,347	15,650	16,371	15,040	14,235	12,618	10,926	14,516	17,581
LONDON	19,366	16,306	10,356	16,160	24,422	16,028	26,139	28,284	25,837	17,611	17,879	15,837	21,838	16,665	12,271	14,679
SOUTH EAST	30,561	17,565	15,438	19,503	18,886	16,937	19,403	21,317	22,754	26,164	25,968	26,720	25,331	18,200	21,294	25,959
SCOTLAND	20,491	9,463	6,846	8,216	9,079	8,402	10,097	11,115	12,653	11,526	12,642	12,074	12,036	8,805	12,571	15,338
WALES	8,579	3,294	2,882	4,214	3,540	4,136	3,543	4,793	4,616	4,538	5,425	5,425	4,647	3,909	4,162	5,065
NI & IOM	7,157	3,054	3,535	3,147	2,049	1,791	2,122	2,503	3,209	3,229	3,511	4,808	4,642	2,869	3,661	3,172

#### Notes

- 1. The figures show New build (and Solo prior to October 2015) homes registered for NHBC's ten-year warranty.
- 2. Nationally NHBC provides warranties on approximately 70-80% of new homes built in the UK (including the Isle of Man).
- 3. The figures are sourced from information held on NHBC's Fusion system as at 31 December 2022.
- 4. Changes can occur between figures published at different times owing to changes in policies and cancellations.



NHBC, NHBC House, Davy Avenue, Knowlhill, Milton Keynes, Bucks MK5 8FP Tel: 0344 633 1000 Fax: 01908 747255 www.nhbc.co.uk

National House-Building Council is authorised by the Prudential Regulation Authority and regulated by the Financial Conduct Authority and the Prudential Regulation Authority. National House-Building Council is registered in England & Wales under company number 00320784. National House-Building Council's registered address is NHBC House, Davy Avenue, Knowlhill, Milton Keynes, Bucks MK5 8FP.